



alda@alda.cz

www.alda.cz

Oskořínská 162 289 31 Chleby



# Hotel equipment

ALDA hotel equipment a.s. is a traditional Czech company with more than 20 years of history, tradition and experience in the Czech and Slovak markets and other foreign markets. We supply hotel cosmetics and hotel equipment to thousands of hotels, guesthouses, spas, apartments and other accommodation facilities. During this time we have gained tens of thousands of satisfied customers. The company philosophy is to offer high quality products at reasonable price ranges, with unique and unmistakable designs and superior service and facilities. Our own production is realized through the most modern technologies and manufacturing processes. We offer a very wide portfolio of products in the hotel equipment range. We offer thousands of products to furnish your rooms, bathrooms, toilets, receptions, conferences, meeting rooms and other areas. You can also find our complete range of products at www.alda.cz



	Ho Be
	В
	To
	Н
$\widehat{\Pi}$	W
	01
	Lu
	St
	S
	E
	В
	9

Minibars	6
Safes	8
Electric kettles, sets and coffee makers	10
Luggage racks	14
Extra beds, cot	18
Ironing centers	20
Hangers	24
Room bins	26
Trolleys	30
Pillows and blankets	32
Hotel mattresses, toppers and protectors	34
Bed sets and sheets	36
Boxspring hotel beds	38
Towels, bath towels, bath mats and bathrobes	40
Hotel hairdryers	42
Waste bins for bathrooms and toilets	44
Outdoor and indoor waste bins	48
Luggage trolleys	50
Standing barriers	52
Shoe cleaners	54
Electric dryers	56
Bathroom accessories	60
Sales representation	66

# Content

# Minibars



Minibars have been part of the hotel room for many years. They are a standard addition to your hotel room, ensuring that your quests always have a chilled snack on hand at every moment of their stay.

Our range includes the latest types of thermoelectric minibars, which have very low power consumption, compared to the absorption minibars commonly used in the past. You can save up to 70% on running costs.

Minibars can be built into cupboards so that they are not visible and do not take up space within the room, or they can be placed in a room in such a way that they enhance the appearance of the room. Especially the ALDA BC30 RETRO minibar is very successful in design and will become a dominant feature of any room.



HZBC30TEM Minibar ALDA BC30 Colour black Dimensions (h  $\times$  w  $\times$  d) 485  $\times$  400  $\times$  425 mm Volume / weight 30 l / 12 kg Consumption 0,205 kW/24 hrs.



HZBC30GTEM Minibar ALDA BC30G, glass door Colour silver Dimensions (h  $\times$  w  $\times$  d) 485  $\times$  400  $\times$  425 mm Volume / weight 30 I / 12 kg Consumption 0,288 kW/24 hrs.



HZBC30RETBL Minibar ALDA BC30 RETRO Colour black Dimensions (h  $\times$  w  $\times$  d) 530  $\times$  406  $\times$  422 mm Volume / weight 30 I / 12 kg Consumption 0,205 kW/24 hrs.



HZBC40TEM Minibar ALDA BC40 Colour black Dimensions (h  $\times$  w  $\times$  d) 543  $\times$  435  $\times$  450 mm Volume / weight 40 l / 14 kg Consumption 0,208 kW/24 hrs.



HZBC30GTEM-BL Minibar ALDA BC30G, glass door Colour black Dimensions (h  $\times$  w  $\times$  d) 485  $\times$  400  $\times$  425 mm Volume / weight 30 I / 12 kg Consumption 0,288 kW/24 hrs.



# Safes



If you're looking for the perfect solution to protect your guests' valuables, then you've just found it. ALDA safes offer hotel guests the right amount of protection, security and safety.

The safes feature, among other things, electronic dial codes with LED display and can be anchored/secured in the bottom (4 holes) or back (2 holes) of the safe. The safes are powered by 4 AA batteries (very low consumption).

In addition to the ALDA DIGI Basic safe, all safes can accommodate a laptop up to 15.6" (depending on the type of safe).



VCD2035 Digital Safe ALDA DIGI Basic
Dimensions (h × w × d) 200 × 350 × 200 mm
Weight 7,10 kg
Colour dark grey



VGR2043LN **Digital Safe ALDA DIGI Laptop**Dimensions (h×w×d) 200×435×385 mm
Weight 9,80 kg
Colour dark grey



VVD2043 **Digital Safe ALDA DIGI Plus**Dimensions (h×w×d) 200×435×365 mm
Weight 12,60 kg
Colour dark grey



 $\begin{array}{ccc} \text{VVD1240} & \textbf{Digital Safe ALDA DIGI Wing} \\ \text{Dimensions } (\text{h} \times \text{w} \times \text{d}) & 127 \times 400 \times 350 \text{ mm} \\ & \text{Weight} & 11,00 \text{ kg} \\ & \text{Colour} & \text{dark grey} \end{array}$ 

8

# Electric kettles, sets and coffee makers



A wide selection of kettles and sets, from which even the most demanding of you will surely choose. The assortment includes a wide range of different colours, volumes, designs, materials and designs. The kettle sets are very elegant, modern, practical and include removable drip trays for easy cleaning.

The range is also complemented by the very elegant, practical and high quality ALDA capsule coffee machines, which are designed for everyone, who want to enjoy delicious coffee but do not want to deal with the often demanding operation and maintenance of manual lever coffee machines. The machine uses Nespresso capsules which, with the help of a 19 bar pump, can create a taste-perfect espresso and lungo. Coffee preparation is very simple and quick, making it perfect for hotel rooms, apartments or even your home. If you want to make your guests' stay in your establishments more enjoyable, then the ALDA coffee machine is the ideal tool.



H0H1263 Kettle ALDA Mini Inox Dimensions ( $h \times w \times I$ ) 170  $\times$  190  $\times$  118 mm

Volume 0,6 l Power 1.000 up to 1.200 W



H0H1268 **Kettle ALDA Mini Inox Black** Dimensions ( $h \times w \times I$ )  $185 \times 190 \times 120 \text{ mm}$ 

Volume 0,81

Power 1.000 up to 1.200 W



HOH1268W Kettle ALDA Mini Inox White

Dimensions (h  $\times$  w  $\times$  I) 185  $\times$  190  $\times$  120 mm

Volume 0.8 l

Power 1.000 up to 1.200 W



HOH1202 Kettle ALDA Prime Chrome

Dimensions (h  $\times$  w  $\times$  I) 215  $\times$  205  $\times$  135 mm

Volume 1,21

Power 1.350 up to 1.600 W



HOH2002 Kettle ALDA Prime Black

Dimensions (h  $\times$  w  $\times$  l) 215  $\times$  205  $\times$  135 mm

Volume 1,2 l

Power 1.350 up to 1.600 W



HOH1208 Kettle ALDA Elegant Matt

Dimensions (h  $\times$  w  $\times$  I) 210  $\times$  190  $\times$  150 mm

Volume 0,81

Power 800 up to 1.000 W



HOK81 Kettle ALDA Premium Black

Dimensions (h  $\times$  w  $\times$  l) 205  $\times$  165  $\times$  145 mm

Volume 0,8 l

Power 1.000 up to 1.200 W



HOM-H1263 Hospitality tray ALDA Drawer Mini

Tray dimensions (h  $\times$  w  $\times$  l) 75  $\times$  180  $\times$  260 mm

Volume 0.6 l

Power 1.000 up to 1.200 W



HOM-H1268 Hospitality tray ALDA Drawer Mini Black

Tray dimensions (h  $\times$  w  $\times$  I) 75  $\times$  180  $\times$  260 mm

Volume 0.81

Power 1.000 up to 1.200 W



HOM-H1268W Hospitality tray ALDA Drawer Mini White

Tray dimensions (h  $\times$  w  $\times$  l) 75  $\times$  180  $\times$  260 mm

Volume 0.8 I

Power 1.000 up to 1.200 W



HOG-H1208 Hospitality tray ALDA Elegant Long Inox

Tray dimensions (h  $\times$  w  $\times$  l) 32  $\times$  225  $\times$  445 mm

Volume 0.8 l

Power 800 up to 1.000 W



HOI-H1208 Hospitality tray ALDA Elegant Inox

Tray dimensions (h  $\times$  w  $\times$  I) 35  $\times$  240  $\times$  360 mm

Volume 0.8 l

Power 800 up to 1.000 W



HULZP5005A-C Capsule coffee maker ALDA,

Dimensions (h  $\times$  w  $\times$  d) 220  $\times$  110  $\times$  345 mm

Power 1.400 W

Pressure 19 bars



HOI-H1202 Hospitality tray ALDA Prime Chrome

Tray dimensions (h  $\times$  w  $\times$  I) 35  $\times$  240  $\times$  360 mm

Volume 1.2 I

Power 1.350 up to 1.600 W



HOI-H2002 Hospitality tray ALDA Prime Black

Tray dimensions (h  $\times$  w  $\times$  l) 35  $\times$  240  $\times$  360 mm

Volume 1.2 l

Power 1.350 up to 1.600 W



HOP-K81 Hospitality tray ALDA Premium Black

Tray dimensions (h  $\times$  w  $\times$  l) 50  $\times$  204  $\times$  350 mm

Volume 0.8 I

Power 1.000 up to 1.200 W



CB5421 Hospitality tray Corby, black

Tray dimensions (h  $\times$  w  $\times$  I)  $40 \times 200 \times 460$  mm

Volume 1.0 l

Power 1.250 up to 1.500 W



CB5421DW Hospitality tray Corby, dark wood

Tray dimensions (h  $\times$  w  $\times$  l)  $40 \times 200 \times 460$  mm

Volume 1.0 l

Power 1.250 up to 1.500 W



HULZP5005A-B Capsule coffee maker ALDA,

Dimensions (h  $\times$  w  $\times$  d) 220  $\times$  110  $\times$  345 mm

Power 1,400 W

Pressure 19 bars

# Luggage racks



Suitcases are classic and great helpers in any hotel room. They save space, they help, they make things easier, they protect.

In our offer you can find both natural wood suitcases, which are very original, have a beautiful natural wood look and include 4 straps in black, which ensure sufficient load capacity of the suitcase, as well as suitcases in metal, which are characterised by their modern look and solid construction.

The suitcases with a backrest ensure that the luggage is protected against falling.



#### DMKFWN Luggage rack WOOD without back support



DMKFWPN Luggage rack WOOD PLUS with back support

Load capacity 30 kg



DMKFWW Luggage rack WOOD without back support

Colour walnut

Material wood (beech)

Dimensions (h × w × d) 475 × 600 × 415 mm

Load capacity 30 kg



DMKFWBL Luggage rack W00D without back support



DMKFWPW Luggage rack WOOD PLUS with back support



DMKFWPBL Luggage rack WOOD PLUS with back support

Colour black
Material wood (beech)

Dimensions (h  $\times$  w  $\times$  d) 575  $\times$  600  $\times$  465 mm

Load capacity 30 kg

15



KGRK801E Luggage rack STEEL without back support

Colour silver (shiny stainless steel) Material stainless steel Dimensions (h  $\times$  w  $\times$  d) 520  $\times$  600  $\times$  420 mm Load capacity 25 kg



KGRK801A Luggage rack STEEL PLUS with back support

Colour silver (shiny stainless steel) Material stainless steel Dimensions (h  $\times$  w  $\times$  d) 700  $\times$  550  $\times$  500 mm Load capacity 25 kg



KGRK801E-BL Luggage rack STEEL without back support

Colour black Material steel Dimensions (h  $\times$  w  $\times$  d) 520  $\times$  600  $\times$  420 mm Load capacity 25 kg



KGRK801Ett Luggage rack STEEL without back support

Colour gold Material steel Dimensions (h  $\times$  w  $\times$  d) 520  $\times$  600  $\times$  420 mm Load capacity 25 kg



Vature thilosophy

Ella Delannoy



BOTANICA

with Argan Oil

simpleandpure collection





KGRK801A-BL Luggage rack STEEL PLUS with back support

Colour black Material steel Dimensions (h  $\times$  w  $\times$  d)  $700 \times 550 \times 500$  mm Load capacity 25 kg



KGRK801C Luggage rack STEEL PLUS with back support

Colour silver (shiny stainless steel) Material stainless steel Dimensions (h  $\times$  w  $\times$  d) 720  $\times$  600  $\times$  510 mm Load capacity 25 kg



four elements<sup>4</sup>







# Extra beds, cot



Great and economical helpers for expanding the bed capacity in your accommodation are hotel extra beds. In our offer you can find foldable extra beds with different types and heights of mattresses (PUR foam, spring). ALDA extra beds BEST and CLASSIC also include a wooden headboard. The load capacity of the extra beds is 100 kg. The beds are of high quality and are characterized by long service life. For easy handling and repositioning, the extra beds are equipped with transport wheels.

And we do not forget about our little ones. The LUCA folding cot, made of solid beech wood, ensures safe and comfortable sleeping accommodation for all children (up to 25 kg).



 $\begin{tabular}{lll} FHGJ2108A & Folding extra bed ALDA CLASSIC \\ Mattress dimensions (h \times w \times I) & 100 \times 900 \times 1.900 \ mm \\ Mattress & PUR foam \\ Load capacity & 100 \ kg \\ Foldable & yes \\ \end{tabular}$ 



FB0334199 Child bed LUCA

Mattress dimensions (h × w × l) 50 × 600 × 1.200 mm

Mattress
Load capacity 25 kg


Foldable yes



FHGJ2100A Folding extra bed ALDA BEST

Mattress dimensions (h × w × l) 150 × 900 × 1.900 mm

Mattress spring
Load capacity 100 kg
Foldable yes



# Ironing centers



Wrinkled clothes are a common problem for all travellers. Ironing sets can be a great help when you want to stay stylish and travel across the world.

Ironing sets are easy to place or store either at the front desk where your guests can borrow them, or they can find their place right in the room. They're very portable and take up almost no space. The ironing sets are cleverly designed and manufactured so that they can be hung in a cupboard or on the wall.

The sets are available with a steam or dry iron. You can also choose from two ironing board cover colours, in light grey or dark



CB3744 Steam iron CORBY, black

Iron power 1.200 W Material stainless steel / plastic Colour black

Weight 0,75 kg Timer yes

Position sensor yes Cable length 2,0 m



CB8560 Dry iron CORBY, black

Iron power 1.200 W

Material stainless steel / plastic Colour black

Weight 0,60 kg

Timer yes Position sensor ves

Cable length 2,0 m



CB25674 Oxford ironing set with steam iron,

Iron power 1.200 W

Material stainless steel / plastic Colour silver

Weight 5.30 kg Timer yes

Position sensor yes Anti-jamming fixation yes Cable length 2,0 m

Length of ironing surface 1.100 mm

Ironing surface width 350 mm



CB8565 Separate holder for iron

and ironing board Oxford and Classic

Material metal / plastic Colour silver / black Weight 0.30 kg



CB26052 Oxford ironing set with dry iron, light grey
1.200 W

Material stainless steel / plastic Colour silver

Weight 5,00 kg Timer No Position sensor yes Anti-jamming fixation yes

Cable length 2,0 m Length of ironing surface 1.100 mm Ironing surface width 340 mm





Board colour dark grey Construction colour dark grey Weight 3,50 kg Ironing surface length 1.100 mm Ironing surface width 340 mm

Construction durable legs and frame with black powder coated finish

Positionability 7 height positions

Ironing position 7 positions - height 590-840 mm



CB25565 Ironing board Classic, dark grey

Board colour dark grey Construction colour dark grey Weight 3,60 kg Ironing surface length 940 mm Ironing surface width 330 mm

Construction durable legs and frame with black powder coated finish

Positionability 7 height positions

Ironing position 7 positions - height 665-835 mm



CB25570 Ironing board Oxford, light grey

Board colour light grey Construction colour dark grey Weight 3,50 kg Ironing surface length 1.100 mm Ironing surface width 340 mm

Construction durable legs and frame with black powder coated finish

Positionability 7 height positions

Ironing position 7 positions - height 590-840 mm



CB25418 Ironing board Classic, light grey Board colour light grey

Ironing position 7 positions - height 665-835 mm

Construction colour Weight 3,60 kg Ironing surface length 940 mm Ironing surface width 330 mm Construction durable legs and frame with black powder coated finish Positionability 7 height positions



CB9576 Ironing board cover Oxford, light grey

Material aluminized textile

Colour light grey Weight 0,28 kg

Ironing surface length 1.000 mm

Ironing surface width 350 mm



(B25929 Ironing board cover Oxford, dark grey
Material aluminized textile

Colour dark grey Weight 0,28 kg

Ironing surface length 1.000 mm Ironing surface width 350 mm



CB26117 Ironing board cover Classic, light grey

Material aluminized textile

Colour light grey Weight 0,25 kg Ironing surface length 940 mm Ironing surface width 330 mm

CB25936 Ironing board cover Classic, dark grey

Material aluminized textile

Colour dark grey

Weight 0,25 kg Ironing surface length 940 mm

Ironing surface width 330 mm

# Hangers



Practical wardrobe hangers help every guest keep their clothes wrinkle-free yet neatly stored. Use the space in the wardrobe to the maximum.

We offer 8 wooden clothes hangers that will take care of your quests' clothes in the easiest and most practical way. We offer 4 types of hangers, in two colours, namely light or dark shade of natural wood. You can hang the hangers on a hook, or secure them against theft with a ring strung on a wardrobe rod. Some hangers also include clips for hanging trousers. Of course, all hangers have notches for hanging skirts.

All our hangers are of high quality and are adapted to the use and load in very heavy-duty operations.



RIFWD1007N Wooden hanger with anti-slip trap and hook

Colour light wood Material wood Hanger width 440 mm



RIFWD1007SN Wooden hanger with anti-slip trap and ring Colour light wood

Material wood Hanger width 440 mm



RIFWD1104N Wooden hanger with metal clips and hook

Colour light wood Material wood

Hanger width 440 mm



RIFWD1007A Wooden hanger with anti-slip trap and hook

Colour dark wood Material wood Hanger width 440 mm



RIFWD1007SA Wooden hanger with anti-slip trap and ring

Colour dark wood Material wood Hanger width 440 mm



RIFWD1104A Wooden hanger with metal clips and hook

Colour dark wood Material wood Hanger width 440 mm



RIFWD1104SN Wooden hanger with metal clips and ring

Colour light wood Material wood Hanger width 440 mm

RIFWD1104SA Wooden hanger with metal clips and ring

Colour dark wood Material wood Hanger width 440 mm

## Room bins



A traditional and essential piece of equipment in every hotel room is a waste basket. In the wide range of waste bins you will find bins of different shapes (round, oval, square), volumes (from 6 l to 18 l), different finishes and colours.

Our range also includes bins for sorted waste, bins with lids or flame retardant bins to minimise the risk of waste burning.

All bins are of high quality design and made from quality materials.



KGDB736Ass-03 Room bin, double-walled, round, brushed stainless steel

Dimensions (h  $\times$  w  $\times$  d) 270  $\times$  225  $\times$  225 mm

Volume 81 Material stainless steel / steel

Bin type open



KGDB736A-22 Room bin, double-walled, round, black leatherette

Dimensions (h  $\times$  w  $\times$  d) 270  $\times$  225  $\times$  225 mm

Volume 81 Material steel / plastic Bin type open



UMHM9038-6Lbl Room bin, double-walled, round, anthracite

Dimensions (h  $\times$  w  $\times$  d) 290  $\times$  205  $\times$  205 mm

Volume 61

Material stainless steel / plastic

Bin type open



KGDB736A-22BL Room bin, double-walled, round, black leatherette / black frame

Dimensions (h  $\times$  w  $\times$  d) 270  $\times$  225  $\times$  225 mm

Volume 81 Material steel / plastic

Bin type open



UMHM9038-6LssN Room bin, double-walled, round, brushed stainless steel

Dimensions (h  $\times$  w  $\times$  d) 290  $\times$  205  $\times$  205 mm

Volume 61

Material stainless steel / plastic

Bin type open



UMHM9038C-6LssN Room bin, double-walled, round, with lid, brushed stainless steel

Dimensions (h  $\times$  w  $\times$  d) 290  $\times$  205  $\times$  205 mm

Volume 61

Material stainless steel / plastic Bin type with lid

KGDB736A-22t Room bin, double-walled, round, black leatherette / gold frame

Dimensions (h  $\times$  w  $\times$  d) 270  $\times$  225  $\times$  225 mm

Volume 81

Material steel / plastic Bin type open



UMHM9038-6Lgg Room bin, double-walled, round, gold

Dimensions (h  $\times$  w  $\times$  d) 290  $\times$  205  $\times$  205 mm

Volume 61

Material stainless steel / plastic

Bin type open



KGDB735BA Room bin, round, with lid, anthracite

Dimensions (h  $\times$  w  $\times$  d) 300  $\times$  200  $\times$  200 mm

Volume 81

Material steel Bin type with lid



UMHM9033B-bl Room bin, double-walled. round, anthracite

Dimensions (h  $\times$  w  $\times$  d) 320  $\times$  230  $\times$  230 mm

Bin type open

Volume 81 Material stainless steel



KGDB760A Room bin, round, wire, black Dimensions (h  $\times$  w  $\times$  d) 340  $\times$  300  $\times$  300 mm

Volume 18 l Material steel Bin type open



KGDB736Bss-03 Room bin, double-walled, oval, brushed stainless steel

Dimensions (h  $\times$  w  $\times$  d) 270  $\times$  190  $\times$  260 mm

Volume 81 Material steel Bin type open



ALF606A Room bin, round. black

Dimensions (h  $\times$  w  $\times$  d) 300  $\times$  200  $\times$  200 mm

Volume 91 Material steel Bin type open

Dimensions (h  $\times$  w  $\times$  d) 270  $\times$  190  $\times$  260 mm

Material steel / leatherette

KGDB757-20 Room bin, oval, plastic,

Dimensions (h  $\times$  w  $\times$  d) 305  $\times$  190  $\times$  270 mm

Volume 10 I

Material plastic

Bin type open

beige leatherette

Volume 81

Bin type open



KGDB734BDB Room bin, round. brown leatherette

Dimensions (h  $\times$  w  $\times$  d) 300  $\times$  200  $\times$  200 mm

Volume 81 Material stainless steel / leatherette

Bin type open



KGDB736B-22 Room bin, double-walled, oval, KGDB736B-22t Room bin, double-walled, oval, black leatherette / stainless steel frame black leatherette / gold frame

Dimensions (h  $\times$  w  $\times$  d) 270  $\times$  190  $\times$  260 mm

Volume 81

Material steel / leatherette

Bin type open



KGDB757-22 Room bin, oval, plastic, black leatherette

Dimensions (h  $\times$  w  $\times$  d) 305  $\times$  190  $\times$  270 mm

Volume 10 l Material plastic Bin type open



UMHM9036-6Lss Room bin, double-walled, square, brushed stainless steel

Dimensions (h  $\times$  w  $\times$  d) 300  $\times$  162  $\times$  225 mm

Volume 61

Material stainless steel / plastic

Bin type open



UMHM9036-6Lgg Room bin, double-walled, square, gold

Dimensions (h  $\times$  w  $\times$  d) 300  $\times$  162  $\times$  225 mm

Volume 61

Material stainless steel / plastic

Bin type open



UMHM9036-6Lbl Room bin, double-walled, square, anthracite

Dimensions (h  $\times$  w  $\times$  d) 300  $\times$  162  $\times$  225 mm Volume 61

Material stainless steel / plastic

Bin type open



UMHM9036B Room bin, double-walled, square, for separated waste, silver

Dimensions (h  $\times$  w  $\times$  d) 335  $\times$  194  $\times$  270 mm

Volume 10 | (5 | + 5 |)

Material stainless steel / plastic Bin type open

# Trolleys



Quality and fast service will certainly contribute to the satisfaction of hotel guests. Guests do not want to be disturbed often and want their room to be available and tidy at all times. To facilitate and speed up room service, cleaning and preparation, it is advisable to use trolleys for maids, which can be used to transport everything at once and avoid delays and unnecessary time loss.

You can place everything you need on the trolley and simply and quickly ensure that the rooms are ready for further use in a very short time.

In addition to the maid trolleys, we also offer mini bar trolleys and laundry trolleys.



#### KGHC342N Housekeeping trolley with cover and bag

Dimensions (h  $\times$  w  $\times$  d) 1.000  $\times$  550  $\times$  1.240 mm Weight 21 kg

Wheels 2 swivel / 2 fixed
Number of bags / bag volume 1 / 80 l
Number of shelves 3



#### UMHC321 Housekeeping trolley

Dimensions (h  $\times$  w  $\times$  d) 1.200  $\times$  520  $\times$  1.150 mm Weight 45 kg Wheels 2 swivel / 2 fixed

Number of bags / bag volume 1 / 120 l Number of shelves 3



UMHC311D-B Minibars trolley without door

Dimensions (h  $\times$  w  $\times$  d) 1.210  $\times$  540  $\times$  1.000 mm

Weight 45 kg

Wheels 2 swivel / 2 fixed

Number of shelves 3



KGHC341N Housekeeping trolley

Dimensions (h  $\times$  w  $\times$  d) 1.230  $\times$  580  $\times$  1.560 mm Weight 53 kg

Wheels 2 swivel / 2 fixed

Number of bags / bag volume 2 / 85 l Number of shelves 3



UMHC311D Housekeeping trolley

Dimensions (h  $\times$  w  $\times$  d) 1.210  $\times$  540  $\times$  1.440 mm

Weight 55 kg
Wheels 2 swivel / 2 fixed

Number of bags / bag volume 2 / 100 l

Number of bags / bag volume 2 / Number of shelves 3



UMHM7341 Laundry cart with black bag

Dimensions (h  $\times$  w  $\times$  d) 1.020  $\times$  480  $\times$  810 mm

Weight 8 kg

Wheels 4 swivel (2 wheels with locking)

Number of bags / bag volume 1 / 250 l



KGHC341N-D Housekeeping trolley with door

Dimensions (h  $\times$  w  $\times$  d) 1.230  $\times$  580  $\times$  1.560 mm

Weight 54 kg

Wheels 2 swivel / 2 fixed

Wheels 2 swivel / 2 fixed Number of bags / bag volume 2 / 85 l

Number of shelves 2



UMHC311DL Housekeeping trolley

Dimensions (h  $\times$  w  $\times$  d) 1.300  $\times$  560  $\times$  1.600 mm

Weight 60 kg

Wheels 2 swivel / 2 fixed

Number of bags / bag volume 2 / 130 l

Number of shelves 3

## Pillows and blankets



It is the goal and aspiration of every accommodation operator to make the hotel guest feel at home or even better. A hotel guest wants to be pampered and to feel cared for. The pillows and blankets, which together with the along with the bed mattress, are very important in ensuring a good night's sleep.

Our pillows and duvets are made of high quality materials and are very comfortable and pleasant to use. The pillows and blankets are made in the Czech Republic, are suitable for allergy sufferers and are available in two versions - Classic and Super.

The pillows and blankets are manufactured according to Oeko-Tex® Standard 100 certification (class II - products in direct contact with the skin). This means that the materials from which the pillows and blankets are made have been tested for the presence of harmful substances and it is therefore quaranteed by independent institutes that no chemicals have been used in their production. This makes the pillows and blankets completely safe for human health. Products with Oeko--Tex Standard 100 certification are recommended for people with increased allergic reactions or intolerance to heavy metals.



BRPO Pillow SUPER

Material 100% PFS, brushed microfibre

Type of filling hollow fibre

Laundry 60°C (max. 95°C) recommended

Wringing 800-900 rpm

Non-allergenic yes

Registration number BRP04560250S

Refill 300 g

Dimensions (h  $\times$  w) 45  $\times$  60 cm

Registration number BRP05050350S

Refill 300 a

Dimensions (h  $\times$  w) 50  $\times$  50 cm

Registration number BRP05070450S

Refill 400 a

Dimensions (h  $\times$  w) 50  $\times$  70 cm

Registration number BRP06080550S

Refill 550 a

Dimensions (h  $\times$  w) 60  $\times$  80 cm

Registration number BRP070901100S

Refill 1.100 g

Dimensions (h  $\times$  w)  $70 \times 90$  cm



BRVYPS Replacement ball filler SUPER

Colour white

Laundry up to 60°C

Non-allergenic yes



BRPRK Blanket KLASIK

Material 100% PFS, brushed microfibre Laundry recommended 60°C (max. 95°C)

Wringing 800-900 turns

Non-allergenic yes

Registration number BRPR140200850K

Refill 850 g

Dimensions (w  $\times$  d) 140  $\times$  200 cm

Registration number BRPR140210880K

Filling 880 g

Dimensions (w  $\times$  d) 140  $\times$  210 cm

Registration number BRPR2002001200K

Refill 1.200 g

Dimensions (w  $\times$  d) 200  $\times$  200 cm



BRVYPU Replacement ball filler UNICO

Colour white

Laundry up to 60°C

Non-allergenic yes



BRPRS Blanket SUPER

Material 100% PES, brushed microfibre

Laundry 60°C (max. 95°C) recommended

Wringing 800-900 revolutions

Non-allergenic yes

Registration number BRPR1402001300S

Refill 1.300 g

Dimensions (w  $\times$  d) 140  $\times$  200 cm

Registration number BRPR1402101320S

Filling 1.320 g

Dimensions (w  $\times$  d) 140  $\times$  210 cm

Registration number BRPR2002001800S

Refill 1.800 g

Dimensions (w  $\times$  d) 200  $\times$  200 cm



BRP04040170S Pillow SUPER, smooth

Material 100% PES, brushed microfibre

Type of filling hollow fibre

Laundry 60°C (max. 95°C) recommended

Wringing 800-900 rpm

Non-allergenic yes

Refill 300 a

Dimensions (h  $\times$  w)  $40 \times 40$  cm

If you are interested, we can make pillows and blankets to your specifications.

#### Hotel equipment

# Hotel mattresses, toppers and protec-



Every hotel guest wants to feel that they are receiving the utmost care. Getting a good night's sleep during their stay will certainly help to achieve this feeling. In our offer you will find 3 types of mattresses of different sizes, heights and designs (spring and foam), which will certainly help to achieve a good night's sleep. In case you do not choose from our standard range of sizes, we can custom make a mattress to suit your requirements.

You can use our mattress toppers to increase the comfort of your beds while protecting your mattresses against soiling. They can also serve on their own as a massage, relaxation or exercise mat.

Mattress protectors can be used to protect beds against mattress contamination and to extend the life of the mattress. Mattress protectors are manufactured according to Oeko-Tex® Standard 100 certification.



BONELLR Hotel mattress BONELL Relax

Mattress type spring
Mattress core Bonell springs
Hardness 7/10
Load capacity 130 kg

Mattress cover Relaxtic - removable and washable



POCKETR Hotel mattress
POCKET Relax
Mattress type spring

Mattress core tile core with coil springs

Hardness 8/10 Load capacity 135 kg

Mattress cover Relaxtic - removable and washable



FLEXIHR Hotel mattress FLEXI Hard Relax

Mattress type foam

Mattress core cold foam with aeration

Hardness 8/10 Load capacity 130 kg

Mattress cover Relaxtic - removable and washable



TOPFL Topper FLEXI
Material memory foam Flexifoam
Rigidity higher medium
Laundry up to 60°C



TOPVS **Topper VISCO**Material memory foam
Rigidity medium
Laundry up to 60°C



BRCH Mattress protector SUPER
Cover 100% PES (microfibre)
Filling type fleece - hollow fibre

Laundry recommended 60°C (max. 95°C)
Non-allergenic yes

Non-allergenic yes



BRCHMO Mattress protector MOLTON

Cover 100% cotton (150 g/m2)
Protector type impermeable

Washable recommended 60°C (max. 95°C)

Non-allergenic yes



BRCHBA Mattress protector BAMBOO

Cover 100% bamboo viscose (125 g/m2)

Protector type impermeable

Washable recommended 60°C (max. 95°C)

Non-allergenic yes



BRCHPUF Mattress protector FROTÉ

Cover 80% cotton, 20% polyester (130 g/m2)

Protector type impermeable

Washable recommended 60°C (max. 95°C)

Non-allergenic yes

# Bed sets and sheets



High quality material and workmanship - this is what distinguishes our bedding sets and sheets, which we produce in the Czech Republic. There is a very wide range of bedding sets, pillowcases and duvet covers, as well as sheets. There is a very extensive range of different sizes in the product portfolio, and if you still cannot choose from them, we can make bedding sets and sheets to your specifications if you wish. SOLITUD material is made of 100% cotton and is offered as standard with 2mm, 4mm, 8mm or 20mm strips.

The high quality of our products ensures a long service life, even in the very demanding conditions found in accommodation facilities.



CALSSOLPLUS Bed set SOLITUD PLUS

CALSSOL Bed set SOLITUD Colour white Material 100% cotton Weight 150 g/m<sup>2</sup> Pattern smooth, stripe - 2 mm,

Pillow dimensions (w  $\times$  d) 70  $\times$  90 cm

Duvet dimensions (w  $\times$  d) 140  $\times$  200 cm

4 mm, 8 mm and 20 mm

Colour white

Material 80% cotton and 20% polyester

Weight 140 g/m<sup>2</sup> Pattern strip 4 mm

Pillow dimensions (w  $\times$  d) 70  $\times$  90 cm Duvet dimensions (w  $\times$  d) 140  $\times$  200 cm



Pattern smooth, stripe - 2 mm,

(APOSO Pillowcase SOLITUD

Colour white

Material 100% cotton

Weight 150 g/m<sup>2</sup>

4 mm, 8 mm and 20 mm



CAPROSO Sheet SOLITUD

Colour white Material 100% cotton

Weight 150 g/m<sup>2</sup>

Surface satin finish





CAPRISO Duvet cover SOLITUD

Colour white

Material 100% cotton Weight 150 g/m<sup>2</sup>

Pattern smooth, stripe - 2 mm,

4 mm, 8 mm and 20 mm



CAPROSOg Sheet SOLITUD with rubber

Colour white

Material 100% cotton Weight 150 g/m<sup>2</sup> Surface satin finish



CAPR Sheet DOMESTIC

Colour white Material 100% cotton

Weight 140 g/m<sup>2</sup>

## Boxspring hotel beds



Boxspring hotel beds are characterised by the high quality of the materials used and their design. They are designed and manufactured to provide maximum sleep quality and ensure a long life.

The beds are available in three types: fixed top, slatted core and spring core. The construction of the bed frame is made of high quality solid wood. The bed can be upholstered in two types of fabric (Florida or Cashmere) or in the customer's own fabric. The total height of the bed is 37 cm (without mattress), the bed is equipped with 2 pcs of solid beech wood legs and 2 pcs of castors (or according to customer's request).

The undeniable advantage of the bed upholstery is that the cover is equipped with a zipper for easy replacement. The cover is made of anti-slip fabric at the mattress location, which prevents the mattress from moving. The mattress is not included with the bed.



NVBXP Boxspring with spring core

Core/bedroom area spring core on a solid plate Material of construction high quality 18 mm thick DTD material Frame material solid wood

Upholstery / covering choice of two cover types Fasteners ves Legs 2 beech square legs 10 cm high

Wheels 2 pcs Load capacity 200 kg



NVBXD Boxspring with fixed plate

Core/bedroom area fixed plate Frame material solid wood Upholstery / covering choice of two types of covers

Material of construction quality 18 mm thick DTD material

Fasteners ves Legs 2 beech square legs 10 cm high

Wheels 2 pcs Load capacity 200 kg



NVBXL Boxspring with slatted core Core/bedroom area slatted grid/core Material of construction high quality 18 mm thick DTD material

Frame material solid wood Upholstery / covering choice of two types of covers Fasteners yes

Legs 2 beech square legs 10 cm high Wheels 2 pcs

Load capacity 200 kg



NVBXLC Headboard Boxspring

Height 120 cm (other heights available according to customer's request) Width 80 cm, 90 cm, 100 cm, 160 cm, 180 cm

(other widths available according to customer's request)

Front construction LTD 18 mm Upholstery / covering choice of two types of covers

## Towels, bath towels, bath mats and bathrobes



Towels and bath towels are an integral part of every hotel bathroom, which are complemented by bath mats where appropriate for the comfort and safety of hotel quests. All products in the range are made of 100% cotton.

Bathrobes are also great additions to any hotel room and are available in both children's and classic adult sizes. The bathrobes are made of very high quality and very pleasant materials, which will ensure that each of their users will be in great comfort and feel pampered.

Our complete range can be found on our website www.alda.cz.



#### BLK Towel ALDA KLASIK

Colour white Material 100% cotton Weight 480 g/m<sup>2</sup> Design smooth without pattern

Dimensions (w  $\times$  d) 30  $\times$  30 cm and 50  $\times$  100 cm



#### BI 70140K Bath towel ALDA KLASIK

Colour white Material 100% cotton Weight 480 g/m<sup>2</sup> Design smooth without pattern

Dimensions (w  $\times$  d) 70  $\times$  140 cm



#### BI 5070K Bath matt ALDA KLASIK

Colour white Material 100% cotton Weight 700 g/m<sup>2</sup>

Design smooth without pattern

Dimensions (w  $\times$  d) 50  $\times$  70 cm



BL50100S Towel ALDA SUPER

Colour white Material 100% cotton Weight 550 g/m<sup>2</sup> Design chessboard pattern

Dimensions (w  $\times$  d) 50  $\times$  100 cm



#### BL70140S Bath towel ALDA SUPER

Colour white Material 100% cotton Weight 550 g/m<sup>2</sup>

Design chessboard pattern Dimensions (w  $\times$  d) 70  $\times$  140 cm



#### **BL5070S** Bath matt ALDA SUPER

Colour white Material 100% cotton Weight 750 g/m<sup>2</sup>

Design chessboard pattern Dimensions (w  $\times$  d) 50  $\times$  70 cm



#### BLBRK Bathrobe ForKids

Colour white Material 100% cotton

Weight 420 g/m<sup>2</sup> Cut shawl collar/hood Sizes 5-8 years, 9-12 years



#### BLBRS Bathrobe ALDA PARADISE

Colour white

Material 100% cotton

Weight 420 g/m<sup>2</sup>

Cut shawl collar Sizes L, XL

# Hotel hairdryers



Hotel hairdryers have become a standard part of every bathroom. They are especially appreciated by ladies, for whom a hairdryer is an integral part of their daily needs.

There are hairdryers in different colours (white, black, silver), different power settings (200 - 1,800 W), different designs (stand--alone or wall-mounted) and different functionalities (adjustable power, shaving stand, connection to a fixed power supply,

All hairdryers are made of high quality materials and in a quality design to withstand the harsh conditions of hotel bathrooms.



HUC183B Hairdryer ALDA SPACE, foldable, black

Power 1.600 / 1.800 W Weight 0,62 kg

Cable length 150 cm

Dimensions (h  $\times$  w  $\times$  d) 265  $\times$  70  $\times$  185 mm



HURCY-67588 Hairdryer ALDA HOTEL PRO, white

Power 200 / 900 / 1.800 W

Weight 0,78 kg

Cable length 150 cm

Dimensions (h  $\times$  w  $\times$  d) 180  $\times$  115  $\times$  147 mm



HURCY-67588DW Hairdryer ALDA VISION, white

Power 200 / 900 / 1.800 W

Weight 1,30 kg

Cable length 150 cm

Dimensions (h  $\times$  w  $\times$  d) 235  $\times$  115  $\times$  265 mm



HURCY-67588DSF Hairdryer ALDA VISION, separate, silver

Power 200 / 900 / 1.800 W

Weight 0,53 kg Cable length 150 cm

Dimensions (h  $\times$  w  $\times$  d) 235  $\times$  70  $\times$  165 mm



HU67220 Hairdryer ALDA COMPACT, white

Power 540 / 1.200 W

Weight 0,70 kg

Cable length 150 cm

Dimensions (h  $\times$  w  $\times$  d) 195  $\times$  85  $\times$  150 mm



Weight 1,30 kg

Dimensions (h  $\times$  w  $\times$  d) 215  $\times$  110  $\times$  260 mm



HURCY-67588DS Hairdryer ALDA VISION, silver

HU67430W Hairdryer ALDA SHAVER, white

Power 200 / 700 / 1.400 W

Weight 1,30 kg

Cable length 150 cm

Dimensions (h  $\times$  w  $\times$  d) 215  $\times$  110  $\times$  260 mm

Power 200 / 900 / 1.800 W

Weight 1,30 kg Cable length 150 cm

Dimensions (h  $\times$  w  $\times$  d) 235  $\times$  115  $\times$  265 mm



Cable length 150 cm



HURCY-67588DB Hairdryer ALDA VISION, black

Power 200 / 900 / 1.800 W

Weight 1,30 kg

Cable length 150 cm

Dimensions (h  $\times$  w  $\times$  d) 235  $\times$  115  $\times$  265 mm

# Wastebins for bathrooms and toilets



A large amount of waste is produced daily in every bathroom and toilet. In order to keep the environment clean, tidy and odour-free, waste bins are essential equipment.

Waste bins are available in different types, materials, sizes, colours and finishes. Bins choose according to your specific needs and requirements. The range is wide, so it is easy to find a bin that will in every way to suit and serve you.



 $\begin{array}{ccc} ALF610 & \textbf{Pedal bin} \\ Colour & stainless steel \\ Bin volume & 3 \, I \\ Dimensions (h \times w \times d) & 250 \times 170 \times 170 \, mm \end{array}$ 



BM104315025 **Pedal bin**Colour matt stainless steel
Bin volume 3 I
Dimensions (h×w×d) 255×170×170 mm



 $\begin{array}{ccc} ALF610A & \textbf{Pedal bin} \\ Colour & black \\ Bin volume & 3 \ I \\ Dimensions (h \times w \times d) & 250 \times 170 \times 170 \ mm \end{array}$ 



BM104315023 **Pedal bin**Colour bronze
Bin volume 31
Dimensions (h×w×d) 260×170×170 mm



 $\begin{array}{ccc} BM125115051 & \textbf{Hinge bin} \\ & Colour & stainless steel \\ Bin volume & 31 \\ Dimensions (h <math>\times$  w $\times$  d) & 255  $\times$  170  $\times$  170 mm



BM125115055a Hinge bin
Colour matt stainless steel
Bin volume 31
Dimensions ( $h \times w \times d$ ) 255  $\times$  170  $\times$  170 mm



 $\begin{array}{ccc} & ALF611 & \textbf{Pedal bin} \\ & Colour & stainless steel \\ & Bin volume & 5 \, I \\ & Dimensions (h \times w \times d) & 280 \times 200 \times 200 \, mm \end{array}$ 



BM104315052 **Pedal bin**Colour matt stainless steel
Bin volume 5 I
Dimensions (h×w×d) 280×200×200 mm



 $\begin{array}{ccc} BM104315014 & \textbf{Pedal bin} \\ & Colour & white \\ Bin volume & 51 \\ Dimensions (h \times w \times d) & 280 \times 200 \times 200 \, mm \end{array}$ 



ALF611A **Pedal bin**Colour black
Bin volume 5 I

Dimensions (h × w × d) 280 × 200 × 200 mm





 $\begin{array}{ccc} BM104315032a & \textbf{Pedal bin} \\ & Colour & stainless steel \\ Bin volume & 12 \, I \\ Dimensions (h \times w \times d) & 390 \times 250 \times 250 \, mm \end{array}$ 



 $\begin{array}{ccc} BM104315092a & \textbf{Pedal bin} \\ & Colour & stainless steel \\ Bin volume & 30 \, l \\ Dimensions (h \times w \times d) & 650 \times 300 \times 300 \, mm \end{array}$ 



BM104315010 **Pedal bin**Colour black
Bin volume 5 I

Dimensions (h×w×d) 280×200×200 mm
Note slow closing



 $\begin{array}{ccc} ALF612A & \textbf{Pedal bin} \\ & \text{Colour} & \text{black} \\ Bin volume & 12 \ I \\ Dimensions (h \times w \times d) & 390 \times 250 \times 250 \ mm \end{array}$ 



 $\begin{array}{ccc} BM104315102a & \textbf{Pedal bin} \\ & Colour & stainless steel \\ Bin volume & 401 \\ Dimensions (h \times w \times d) & 650 \times 350 \times 350 \text{ mm} \end{array}$ 



 $\begin{array}{ccc} BM125115071 & \textbf{Square pedal bin} \\ & \text{Colour} & \text{stainless steel} \\ Bin volume & 61 \\ \\ Dimensions (h \times w \times d) & 300 \times 200 \times 200 \text{ mm} \end{array}$ 



BM104315082 Pedal bin
Colour stainless steel
Bin volume 20 I
Dimensions (h × w × d) 450 × 300 × 300 mm



BM101915051 Square waste bin, wall-mounted
Colour stainless steel
Bin volume 6 l
Dimensions (h × w × d) 300 × 205 × 100 mm



BM101915055 Square waste bin, wall-mounted
Colour matt stainless steel
Bin volume 61

Dimensions (h×w×d) 300×205×100 mm



BM101915054 Square waste bin, wall-mounted white Bin volume  $(h \times w \times d)$   $300 \times 205 \times 100 \text{ mm}$ 




 $\begin{array}{ccc} BM125115041 & \textbf{Square waste bin, wall-mounted} \\ Colour & stainless steel \\ Bin volume & 25 1 \\ Dimensions (h <math>\times$  w  $\times$  d)  $460 \times 370 \times 165 \text{ mm} \end{array}$ 



BM125115045 Square waste bin, wall-mounted
Colour matt stainless steel
Bin volume 25 I
Dimensions (h×w×d) 460×370×165 mm



# Outdoor and indoor waste bins



Trash bins with or without ashtrays are used to keep the indoor and outdoor environment of accommodation facilities, restaurants, bars, cafes, etc. clean and orderly, depending on the location and method of destination.

The bins are made of high quality and durable materials. The bins are easy to move and do not need to be anchored to the floor (surface). Emptying waste bins and ashtrays is very simple, practical and quick.



AL640 Trash bin with ashtray Colour brushed stainless steel

KGDB775Ass Round waste bin, self-extinguishing

Colour brushed stainless steel

Bin volume 30 I

Dimensions (h  $\times$  w  $\times$  d) 600  $\times$  250  $\times$  250 mm

Bin volume 15 I Dimensions (h  $\times$  w  $\times$  d) 750  $\times$  200  $\times$  200 mm



KGDB771Dss Trash bin with ashtray

Colour brushed stainless steel Bin volume 25 I

Dimensions (h  $\times$  w  $\times$  d) 610  $\times$  250  $\times$  250 mm



KGDB771Dtt Trash bin with ashtray

Colour gold

Bin volume 25 l

Dimensions (h  $\times$  w  $\times$  d) 610  $\times$  250  $\times$  250 mm



KGDB774Css-03 Waste bin with swing cover

Colour brushed stainless steel

Bin volume 45 I

Dimensions (h  $\times$  w  $\times$  d) 650  $\times$  300  $\times$  300 mm



KGDB766Css Square waste bin with top frame

Colour brushed stainless steel

Bin volume 45 l

Dimensions (h  $\times$  w  $\times$  d) 605  $\times$  305  $\times$  245 mm



KGDB766Bss Square waste bin with top frame and swing cover

Colour brushed stainless steel

Bin volume 45 l

Dimensions (h  $\times$  w  $\times$  d) 605  $\times$  305  $\times$  245 mm



AL680A Trash bin with ashtray Mirage

Colour black

Bin volume 22 I

Dimensions (h  $\times$  w  $\times$  d) 690  $\times$  220  $\times$  220 mm



UMHM94110D Trash bin with ashtray

Colour black

Bin volume 60 l

Dimensions (h  $\times$  w  $\times$  d) 945  $\times$  380  $\times$  380 mm

# Luggage trolleys



Do you need to move your guests' luggage quickly, professionally, safely and effortlessly? Our luggage trolleys are designed to do just that. For larger numbers of luggage, we use so-called cage trolleys, which can be loaded with a larger volume of luggage and moved at once, for example from the car park to the hotel reception or to the guests' rooms.

For handling smaller numbers of luggage, the so-called hand luggage trolleys are used, which can easily and quickly move your guests' luggage to the desired destination very quickly.

The trolleys are offered in two colours (gold and stainless steel), with a choice of two carpet colours (red and black).



KGIC101Dss Luggage trolley steel tube  $\emptyset$  50 mm Frame colour Grepet colour Carpet colour  $(1 \times w \times h)$  Weight 49 kg



 $\begin{array}{c|c} \text{KGLC102tt} & \textbf{Luggage trolley} \\ \text{Material} & \text{steel tube } \emptyset \ 38 \ \text{mm} \\ \text{Frame colour} & \text{gold} \\ \text{Carpet colour} & \text{red} \\ \\ \text{Dimensions } (\textbf{I} \times \textbf{w} \times \textbf{h}) & 1.100 \times 650 \times 1.880 \ \text{mm} \\ \text{Weight} & 43 \ \text{kg} \\ \end{array}$ 



KGLC109Btt Hand luggage trolley
Material steel tube ø 25 mm
Frame colour gold
Carpet colour red
Dimensions (I×w×h) 500×380×1.220 mm
Weight 13 kg



 $\begin{tabular}{ll} KGLC101Dtt & Luggage trolley \\ Material & steel tube <math>\emptyset$  50 mm gold gold \\ Carpet colour & black \\ Dimensions (I  $\times$  w  $\times$  h)  $1.100 \times 650 \times 1.880$  mm Weight 49 kg



KGLC107ss Luggage trolley

Material steel tube  $\emptyset$  38 mm

Frame colour glossy stainless steel

Carpet colour black

Dimensions ( $I \times w \times h$ )

Weight 40 kg



KGLC109Btt-BC Hand luggage trolley
Material steel tube Ø 25 mm
Frame colour gold
Carpet colour black
Dimensions  $(1 \times w \times h)$  500 $\times$ 380 $\times$ 1.220 mm
Weight 13 kg



 $\begin{array}{c|c} \text{KGLC102ss} & \textbf{Luggage trolley} \\ \text{Material} & \text{steel tube } \emptyset 38 \text{ mm} \\ \text{Frame colour} & \text{glossy stainless steel} \\ \text{Carpet colour} & \text{red} \\ \text{Dimensions } (1 \times w \times h) & 1.00 \times 650 \times 1.880 \text{ mm} \\ \text{Weight} & 43 \text{ kg} \\ \end{array}$ 



KGLC109Bss-BC Hand luggage trolley

Material steel tube Ø 25 mm
Frame colour glossy stainless steel
Carpet colour black
Dimensions (I×w×h) 500 × 380 × 1.220 mm
Weight 13 kg

# Standing barriers



Elegant stand-up barriers with tape or ropes in various colours are suitable for all areas where it is necessary to prevent access to persons or to separate individual rooms. Such areas include hotels and restaurants, qovernment institutions, museums, theatres, cinemas, airports, offices, office buildings, corporate premises, etc.

The individual posts can be connected to each other by tapes or ropes to create a barrier of any length according to the user's needs. The length of the tape is 200 cm, the length of the ropes is 150 cm.



KGBP202ss Belt barrier

Colour stainless steel / black tape Material stainless steel

Tape length 2 m

Barrier dimensions ( $\emptyset \times h$ ) 320  $\times$  910 mm

Post diameter 63 mm



KGBP209ss Rope barrier

Colour stainless steel Material stainless steel Barrier dimensions ( $\emptyset \times h$ ) 320  $\times$  950 mm

Post diameter 50 mm



KGBP230Bss Rope barrier with information board

Colour stainless steel Material stainless steel Barrier dimensions ( $\emptyset \times h$ ) 330  $\times$  1.440 mm Table dimensions (h  $\times$  w) 320  $\times$  220 mm

Post diameter 50 mm



KGBP208ss Rope barrier

Colour chrome gloss Material stainless steel

Barrier dimensions ( $\emptyset \times h$ ) 320  $\times$  1.000 mm

Post diameter 50 mm



KGBP208tt Rope barrier

Colour shiny gold Material stainless steel

Barrier dimensions ( $\emptyset \times h$ ) 320  $\times$  1.000 mm

Post diameter 50 mm



KGBP230Ass Rope barrier with information board

Colour stainless steel Material stainless steel

Barrier dimensions ( $\emptyset \times h$ ) 320  $\times$  1,200 mm Table dimensions (h  $\times$  w) 220  $\times$  320 mm

Post diameter 50 mm



KGBP230Btt Rope barrier with information board

Colour gold Material stainless steel Barrier dimensions ( $\emptyset \times h$ ) 330  $\times$  1.440 mm

Table dimensions (h  $\times$  w) 320  $\times$  220 mm Post diameter 50 mm



KGBP230Att Rope barrier with information board

Colour gold Material stainless steel

Barrier dimensions ( $\emptyset \times h$ ) 320  $\times$  1.200 mm Table dimensions (h  $\times$  w) 220  $\times$  320 mm

Post diameter 50 mm




KGBP240E Barrier rope

Carabiner colour gold / silver Rope length 1.500 mm Rope diameter 35 mm

Rope colour black, red, blue, white

# Shoe cleaners



Clean and polished shoes are essential for any manager going into a business meeting. Give your guests the comfort of clean and shiny shoes and offer them one option to clean their shoes easily, quickly, efficiently and safely.

Shoe cleaners are economical, take up little space, yet are very successful in design so they don't intrude on the space, in which they are placed and used. The shoe cleaners are equipped with Swedish motors that are characterized by long life with minimal failure rate.



ESL-100basG Shoe shine machine Shoebooster® ESFO Basic

Colour metalic grey Power input 135 W

Weight 10 kg Number of brushes 1 pc

Dimensions (h  $\times$  w  $\times$  d) 300  $\times$  550  $\times$  260 mm

Operation foot switch



ESL-100plusB-XL Shoe shine machine Shoebooster® ESFO Plus XL with handle

Colour black onyx Power input 135 W Weight 13 kg Number of brushes 2 pcs Dimensions (h  $\times$  w  $\times$  d) 950  $\times$  550  $\times$  260 mm

Operation optical sensor



ESF0100LUX Shoe shine machine Shoebooster® ESFO Luxury

Colour ruby red, creamy white, onyx black, leather imitation, marble imitation Power input 135 W

Weight 12 kg Number of brushes 3 pcs

Dimensions (h  $\times$  w  $\times$  d) 300  $\times$  550  $\times$  260 mm

Operation optical sensor



ESFO100PLUS Shoe shine machine Shoebooster® ESFO Plus

Colour ruby red, creamy white, onyx black

Power input 135 W Weight 11 kg

Number of brushes 2 pcs

Dimensions (h  $\times$  w  $\times$  d) 300  $\times$  550  $\times$  260 mm

Operation optical sensor

# Electric dryers



Electric hand dryers are a greener option for drying washed hands than standard paper towels. Their main advantage is their non-contact use, which significantly reduces the spread of dirt and bacteria. Hand dryers will not only take the weight off your paper towel bins, but also your wallet, thanks to lower running costs in the long run.

Electric hand dryers find their wide application not only in restaurants and hotels, but also in all areas (e.g. toilets) where there is a lot of movement of people.



BM924224135 Automatic hand dryer
Colour silver / matt stainless steel
Power 1.350 W

Dimensions (h  $\times$  w  $\times$  d) 255  $\times$  173  $\times$  145 mm



BM924224155 Automatic hand dryer

Colour silver / matt stainless steel Power 700 W

Dimensions (h  $\times$  w  $\times$  d) 255  $\times$  170  $\times$  100 mm



BM924224111 Automatic hand dryer with HEPA filter and LED light

Colour silver / stainless steel

Power 1.000 W

Dimensions (h  $\times$  w  $\times$  d) 325  $\times$  290  $\times$  105 mm



BM924224131 Automatic hand dryer

Colour silver / stainless steel

Power 1.350 W

Dimensions (h  $\times$  w  $\times$  d) 255  $\times$  173  $\times$  145 mm



BM924224150 Automatic hand dryer

Colour black Power 1.000 W

Dimensions (h  $\times$  w  $\times$  d) 255  $\times$  170  $\times$  100 mm



BM924224121 Automatic hand dryer with HEPA filter and LED light

Colour silver / stainless steel

Power 1.800 W

Dimensions (h  $\times$  w  $\times$  d) 320  $\times$  295  $\times$  162 mm

56



BM106224015 Automatic hand dryer
Colour silver / matt stainless steel
Power 2.500 W

Dimensions (h  $\times$  w  $\times$  d) 240  $\times$  270  $\times$  200 mm



BM924224141 Automatic hand dryer with LED light

Colour silver / stainless steel
Power 2.300 W
Dimensions ( $h \times w \times d$ ) 230  $\times$  260  $\times$  195 mm



BM945224016 Automatic hand dryer
Colour white

Power 1.800 W

Dimensions (h  $\times$  w  $\times$  d) 240  $\times$  240  $\times$  230 mm



BM945224061 **Automatic hand dryer**Colour silver / stainless steel

Power 2.500 W

Dimensions (h  $\times$  w  $\times$  d) 240  $\times$  270  $\times$  200 mm



BM924224104 **Automatic hand dryer** with HEPA filter

Colour white / black

Power 1.850 W / 750 W

Dimensions (h  $\times$  w  $\times$  d) 669  $\times$  298  $\times$  184 mm



### Bathroom accessories



Bathroom accessories made from luxury or trendy materials can completely change the overall impression of a bathroom and toilet. Some bathroom accessories can also have a decorative purpose, while others are practical and fully functional tools designed to enhance the guest experience. Design is very important, but should not be the only deciding factor in the selection process.

Quality materials, workmanship down to the smallest detail, novel and timeless design, harmonious combination of individual materials, various design solutions and a wide range of colours - all of these are the hallmarks of the bathroom fittings and accessories that you will find in our very extensive range.

# Overview of bathroom product groups accessories



Soapboxes



**Hooks and hangers** 



Towel holders



Liquid soap dispensers



Toothbrush and toothpaste holders



Cosmetic mirrors

60



Mirrors



Shelves



Handles



Toilet paper holders



Spare toilet paper holders



Toilet paper dispensers



Shower rods



Hairdryer holders



Shower wipes



WC brushes



Compensatory aids



Changing station



Sanitary bag dispensers



Paper tissue dispensers



Paper towel dispensers



Disinfection dispensers



Pictograms



Door stops

# Overview of bathroom accessory designs and colours







Vintage bronze

Vintage chrome

White



Design



Modern



Nero



Amber



Deila



Coral



Noir



atin



quare



Granhit



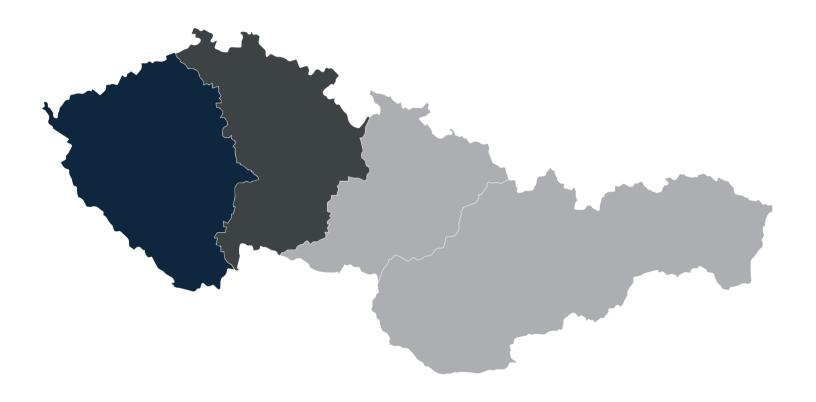
Hematit



-----

# Sales representation

Czech republic Slovak Republic



Region 1 +420 603 589 963

alda@alda.cz

Region 2

+420 775 577 535

alda@alda.cz

Region 3

+420 608 725 441

alda@alda.cz

ALDA hotel equipment a.s.

Oskořínská 162, 289 31 Chleby +420 325 531 625 alda@alda.cz

www.alda.cz